


# MATH

Part/Whole Sorting



Today we will be learning about sorting parts and wholes. Here are some pictures of what we will be learning about or doing today....





## The materials needed for this lesson are...



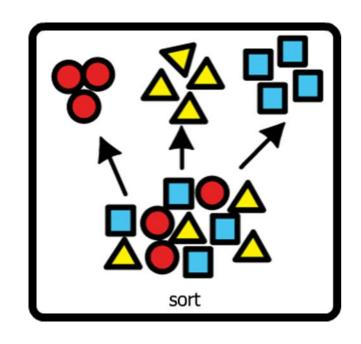


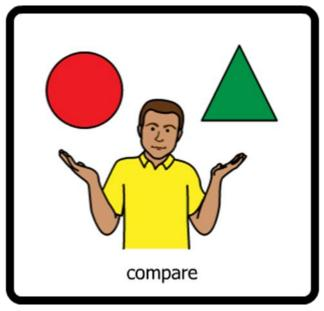


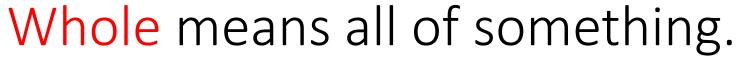





## The vocabulary for today's lesson is....
















Have students find a whole plastic food





Find and dot all the pictures that are whole.




## Part means a piece of something.

Have students cut their whole food into parts














## Find and dot all the items that are part.



The steps for today's activity are...
Step #1: Pass out 2 cookies and a butter knife.








Step 2: Cut the cookie in half



## Step 3: Sort the cookies





# Step 4: Eat your cookie!





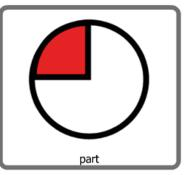
## Today we learned about......

- Parts and whole objects.
- Sorted parts and whole objects.
- Found items that were parts and whole.

## Quiz question# 1:

• What is an example of a






7



## Quiz question # 2:

• What is an example of a







### We are ALL DONE!

- Teacher says "\_\_\_\_\_ is All Done! Time for \_\_\_\_!"
- Teacher says "Everyone check schedule!"
- Teacher changes the classroom schedule.
- Paras will assist individual students with checking schedules.



Today we learned about......

## Quiz Questions about today's lesson:

## Quiz Questions about today's lesson:

### We are ALL DONE!

- Teacher says "\_\_\_\_\_ is All Done! Time for \_\_\_\_!"
- Teacher says "Everyone check schedule!"
- Teacher changes the classroom schedule.
- Paras will assist individual students with checking schedules.

