

### Reading


Humpty Dumpty

Today we are going to read a nursery rhyme about Humpty Dumpty. Nursey rhymes can also be poetry and songs.



#### Materials needed for this lesson...









<u>Materials Needed</u> -construction paper- colored & white -scissors -band aids -visuals -scissors -glue



#### Vocabulary for today's lesson:




# Here are some real pictures for today's lesson:



#### Let's watch a video...



We are going to read a story about humpty dumpty.



www.readinga-z.com




#### Humpty Dumpty sat on a wall.

Humpty Dumpty • Nursery Rhyme



#### Humpty Dumpty had a great fall.



#### All the king's horses



and all the king's men




couldn't put Humpty



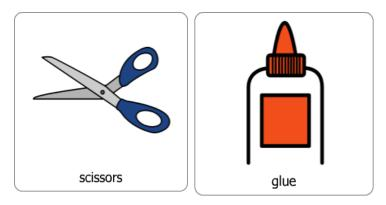
together again!


Humpty Dumpty Craft



#### Items we need for this craft:









Nuttinbutpreschool.com


# Step 1: Cut the egg from white construction paper. Now draw a face on your egg



# Step 2: "Break" your egg! Cut it into at least 4 pieces.




Step 3: Assemble your pieces together on your colored construction paper. You will glue them down to the paper.



## Step 4: Secure your egg by "decorating" it with Band-Aids.



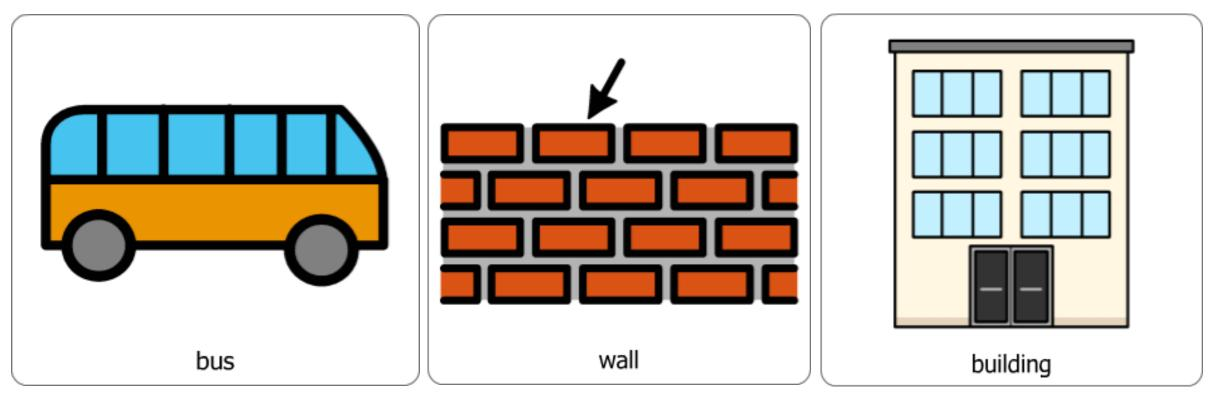


Today we <u>read</u> a nursery rhyme about Humpty Dumpty and saw that Nursey rhymes can also be <u>poetry</u> and <u>songs</u>.



Quiz Questions:

### What did Humpty Dumpty fall off of in the song and the story?



#### Quiz Questions:

### How did Humpty Dumpty look after he fell off of the wall in the song and the story?

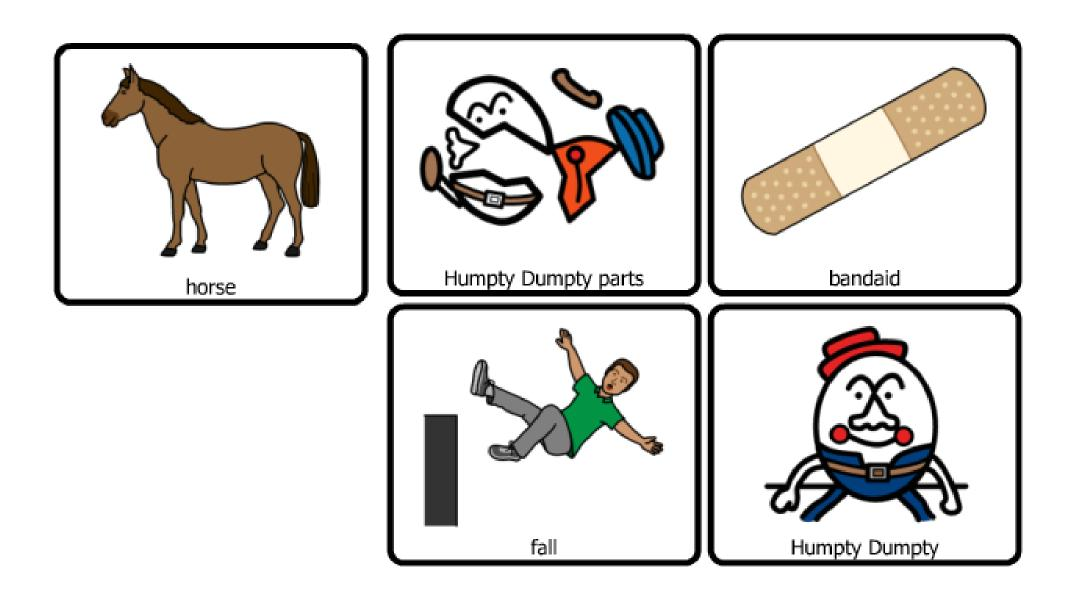


#### We are ALL DONE!

- Teacher says "\_\_\_\_\_ is All Done! Time for !"
- Teacher says "Everyone check schedule!"
- Teacher changes the classroom schedule.
- Paras will assist individual students with checking schedules.



visuals



Humpty Dumpty egg template-1 per student